
**HEAVY DUTY BULKHEAD** For vandal resistant area lighting

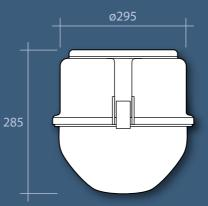
High efficiency rugged bulkhead incorporating either metal halide, high pressure sodium, mercury, or compact fluorescent lamps with power ratings ranging from 26 to 150 watts.

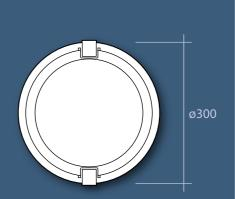
> Designed and manufactured to comply with EN 60598 and are CE certified.



## **Applications:**

- Car parks
- Railway stations
- Pedestrian tunnels
- Under canopy applications





#### To order Features

(Add suffix to order code)

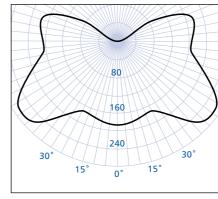
/TI: Timed ignitor to prevent lamp cycling

/FTB: Fused terminal block

/PEC: Dusk to dawn sensing photo-electric cell

/AST/WBKT: Wall mounting arm (see page

### **Photometry**



SOL70S

#### **Specification Guide**

M: Elliptical Diffuse Mercury

TC-D: Compact Fluorescent

**Lamp Options** 

S: Tubular High Pressure Sodium

SI: Elliptical Diffuse High Pressure Sodium with Integral Ignitor

Q/P: Elliptical Metal Halide – Protected

Order Code	Watt	Kg	Lamp
SOL226TC-D	2 x 26	3.6	TC-D
SOL50S	50	4.5	SI
SOL70S	70	4.5	SI
SOL150S	150	6.0	S
SOL70Q	70	4.5	Q/P
SOL100Q	100	5.9	Q/P
SOL150Q	150	6.2	Q/P
SOL80M	80	5.0	М
SOL125M	125	5.9	М

SOL80M/FTB/PEC - An 80 watt mercury IP65 bulkhead with a fused terminal block, photo-electric cell and lamp.

# **Standard Features** • Certified ingress protection to IP65

- Choice of metal halide, high pressure sodium, mercury, or compact fluorescent lamp included
- · Detachable fixing plate for speed and ease of installation
- Heavy grade highly durable die cast aluminium body
- Vandal resistant UV stabilised polycarbonate diffuser
- · Quality integral control gear for trouble free use
- · Easy installation/maintenance with quick release clips and captive diffuser
- All gaskets are manufactured from heat resistant silicone rubber to ensure the IP65 rating